



EM Comfort

Standard Electromagnetic Locks

> Standard Electromagnetic Locks



EM Comfort Line

Smart and Economic Security

EM Comfort Line (EMC) offers simple and economical locking solution for security access control systems. All locks are fail safe mode, meaning that in the case of power failure the doors will release ensuring effective emergency exit. Available in all standard holding force fulfilling the majority of security demands.

Benefits

- Easy installation with adjustable mounting plate
- Low energy consumption
- No residual magnetism via anti-residual device
- 200.000 test cycles
- Medium corrosion resistance: grade 2 according to EN1670 (salt spray tested to 48 hours)
- 2-year warranty
- RoHS and CE certification

Туре	Features					Door Type			
						Single-/ Doubleleaf doors	Outswing doors	Inswing doors	Glass doors
	Holding force	Installation	Voltage 12/24 V DC	Lock status sensor	LED green/red		L-bracket	L+Z bracket	U-bracket
EMC 400 AH	1179 N	Surface	•	٠	-	Single	•	•	•
EMC 600 ALH	2668 N	Surface	•	•	•	Single	•	•	•
EMC 600 AM	2668 N	Mortise	•	•	-	Single	-	-	-
EMC 1200 ALH	5337 N	Surface	•	•	•	Single	•	•	-
EMC 600-2 ALH	2668 N x 2	Surface	•	•	•	Double	•	•	-
EMC 1200-2 ALH	5337 N x 2	Surface	•	٠	٠	Double	•	•	_

• yes – no

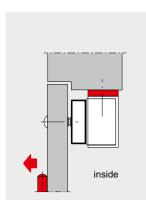
Note: The holding force on the door is dependent on the specific type of installation.

Article designations, abbreviations

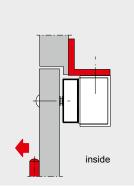
The article designation indicates the holding force and the characteristics of the lock magnets, e.g. EMC 600 ALH = 600 lbf holding force (EMC 600-2 ALH = 2x 600 lbf holding force) with lock status sensor (A) and status LED (L), designed for surface mounting (H). A = Lock Status Sensor A bond sensor will initiate an LED to inform locally or report remotely of lock status (locked or unlocked). L = LED

Red/ green LED indication of lock status (red= locked, green=unlocked) H = Surface-mounted M = Mortise-mounted 2= double lock

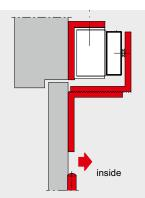
Regular installation



L-bracket for narrow door frame



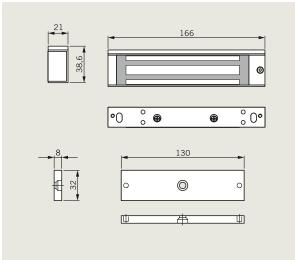
L+Z bracket for inswing doors



U-bracket for frameless glass doors

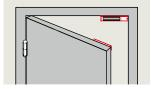


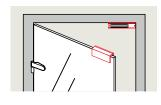


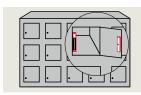


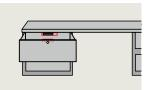
Technical data	
Holding force	400 lbf (1779 N)
Installation	Surface-mounted
Magnet housing dimensions	166L x 38.6W x 21H mm
Armature plate dimensions	130L x 32W x 8H mm
Operation principle	Fail-safe (power to lock)
Power supply	12/ 24 V DC
Current	360 mA/ 180 mA
Lock status sensor	yes
LED indication LSS	no
Operation temperature	–20°C to 55°C
IP class	20
Certification	RoHS, CE
Warrenty	2 years
Applicaton	Interior (light internal doors, glass doors, cabinets, drawers, etc.)

	Specification text	Order No.
e e e e e e e e e e e e e e e e e e e	EMC 400 AH Single surface-mounted electromagnetic lock with 400 lbf (1779 N) holding force, surface-mounted, with lock status sensor, anodized aluminium finish	19860500
2 2 2 P	L-bracket 400 L-bracket for EMC 400 AH	19860520
	L+Z bracket 400 L+Z bracket set for EMC 400 AH	19860523
	UBG-10/12 for EMC 400 AH U-formed glass door bracket for fixing armature plate of EMC 400 AH on 10/12 mm thick glass doors	19860528



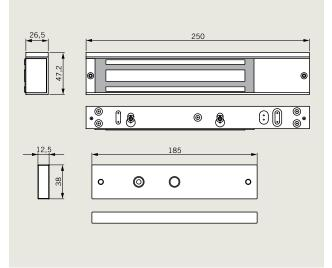






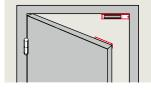


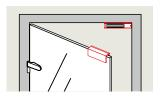
EMC 600 ALH



Technical data	
Holding force	600 lbf (2668 N)
Installation	Surface-mounted
Magnet housing dimensions	250L x 47.2W x 26.5H mm
Armature plate dimensions	185L x 38W x 12.5H mm
Operation principle	Fail-safe (power to lock)
Power supply	12/24 V DC
Current	500 mA/ 250 mA
Lock status sensor	yes
LED indication LSS	yes
Operation temperature	–20°C to 55°C
IP class	20
Certification	RoHS, CE
Warrenty	2 years
Applicaton	Interior (glass doors, internal swing doors with access con- trol equipment which does not have to be resistant to heavy attacks)

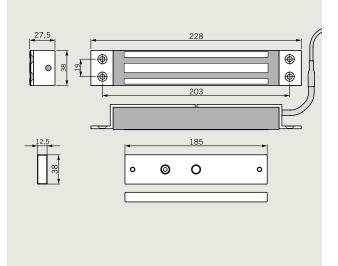
	Specification text	Order No.
	EMC 600 ALH Single surface-mounted electromagnetic lock with 600 lbf (2668 N) holding force, surface-mounted, with lock status sensor and red/green LED indicator, anodized aluminium finish	19860501
0 0 0 0	L-bracket 600 L-bracket for EMC 600 ALH and EMC 600-2 ALH	19860521
	L+Z bracket 600 L+Z bracket for EMC 600 ALH and EMC 600-2 ALH	19860524
1 0 0 0 0 0 0 0 0 0 0 0 0 0 0 0 0 0 0 0	Armature plate holder 600 Armature plate holder for EMC 600 ALH and EMC 600-2 ALH	19860526
	UBG-10/12 for EMC 600 AH U-formed glass door bracket for fixing armature plate of EMC 600 AH on 10/12 mm thick glass doors	19860529







EMC 600 AM



Technical data	
Holding force	600 lbf (2668 N)
Installation	Mortise-mounted
Magnet housing dimensions	228L x 38W x 27.5H mm
Armature plate dimensions	185L x 38W x 12.5H mm
Operation principle	Fail-safe (power to lock)
Power supply	12/ 24 V DC
Current	500 mA/ 250 mA
Lock status sensor	yes
LED indication LSS	no
Operation temperature	–20°C to 55°C
IP class	20
Certification	RoHS, CE
Warrenty	2 years
Applicaton	Interior (sliding doors, inter- nal swing doors with access control equipment which does not have to be resistant to heavy attacks)

Specification text

pecification te

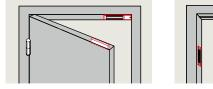
000

EMC 600 AM

Single mortise-mounted electromagnetic lock with 600 lbf (2668 N) holding force, mortise-mounted, with lock status sensor

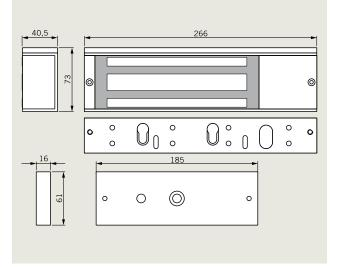
19860502

Order No.





EMC 1200 ALH

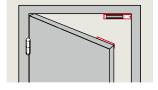


Technical data	
Holding force	1200 lbf (5338 N)
Installation	Surface-mounted
Magnet housing dimensions	266L x 73W x 40.5H mm
Armature plate dimensions	185L x 61W x 16H mm
Operation principle	Fail-safe (power to lock)
Power supply	12/ 24 V DC
Current	500 mA/ 250 mA
Lock status sensor	yes
LED indication LSS	yes
Operation temperature	–20°C to 55°C
IP class	20
Certification	RoHS, CE
Warrenty	2 years
Applicaton	Interior (high resistant swing doors, entry doors fitted with high security access control systems)

_	Specification text	Order No.
	EMC 1200 ALH Single surface-mounted electromagnetic lock with 1200 lbf (5338 N) holding force, surface-mounted, with lock status sensor and red/green LED indicator, anodized aluminium finish	19860504
	L-bracket 1200 L-bracket for EMC 1200 ALH and EMC 1200-2 ALH	19860522
	L+Z bracket 1200 L+Z bracket for EMC 1200 ALH and EMC 1200-2 ALH	19860525



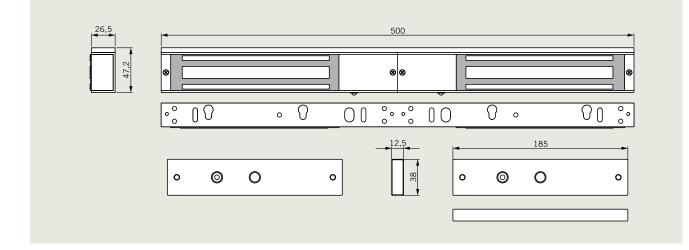
Armature plate holder 1200Armature plate holder for EMC 1200 ALH and EMC 1200-2 ALH19860527





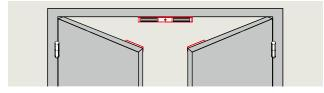
ÇÖZÜMARGE BILISIM HIZMETLERI

99



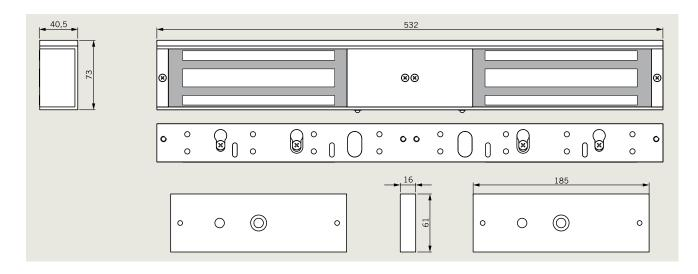
Holding force	600 lbf (2668 N) x 2	LED indication LSS	yes (each magnet)	
Installation	Surface-mounted	Operation temperature	–20°C to 55°C	
Magnet housing dimensions	500L x 47.2W x 26.5H mm	IP class	20	
Armature plate dimensions	185L x 38W x 12.5H mm x2	Certification	RoHS, CE	
Operation principle	Fail-safe (power to lock)	Warrenty	2 years	
Power supply	12/ 24 V DC	Applicaton	Interior (double-leaf internal	
Current	500 mA/ 250 mA (each magnet)	-	swing doors with access contro equipment which does not have	
Lock status sensor	yes (each magnet)	-	to be resistant to heavy attacks)	

	Specification text	Order No.
9 °	EMC 600-2 ALH Double surface-mounted electromagnetic lock with 600 lbf (2668 N) holding force per magnet, surface-mounted, with lock status sensor and red/green LED indicator, anodized aluminium finish	19860503
	L-bracket 600 L-bracket for EMC 600 ALH and EMC 600-2 ALH	19860521
1 2 · 2	Armature plate holder 600 Armature plate holder for EMC 600 ALH and EMC 600-2 ALH	19860526





EMC 1200-2 ALH

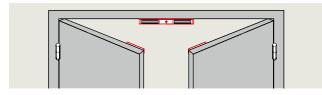


Holding force	1200 lbf (5338 N) x 2	LED indication LSS	yes (each magnet)
Installation	Surface-mounted	Operation temperature	–20°C to 55°C
Magnet housing dimensions	532L x 73W x 40.5H mm	IP class	20
Armature plate dimensions	185L x 61W x 16H mm x2	Certification	RoHS, CE
Operation principle	Fail-safe (power to lock)	Applicaton	Interior (for double-leaf
Power supply	12/ 24 V DC		high resistant swing doors,
Current	500 mA/ 250 mA (each		entry doors fitted with high
	magnet)		security access control
Lock status sensor	yes (each magnet)		systems

Specification text	Order No.
EMC 1200-2 ALH Double surface-mounted electromagnetic lock with 1200 lbf (5338 N) holding force per magnet, surface-mounted, with lock status sensor and red/green LED indicator, anodized aluminium finish	19860505
L-bracket 1200 L-bracket for EMC 1200 ALH and EMC 1200-2 ALH	19860522
Armature plate holder 1200 Armature plate holder for EMC 1200 ALH and EMC 1200-2 ALH	19860527

Typical Application

1000 00°



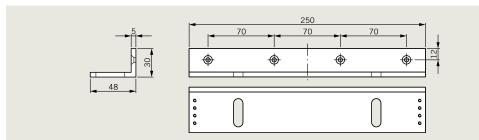


Accessories

L-bracket 400 Order No. 19860520

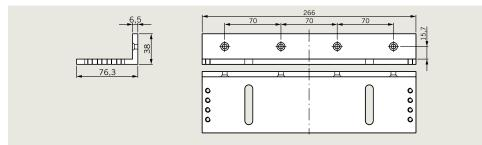
L-bracket 600

Order No. 19860521



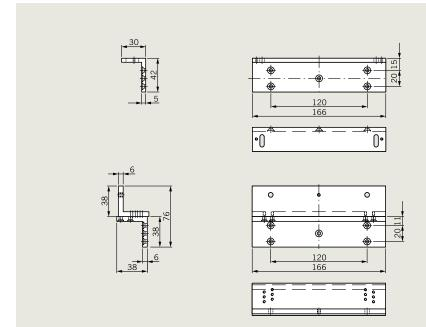
L-bracket 1200

Order No. 19860522



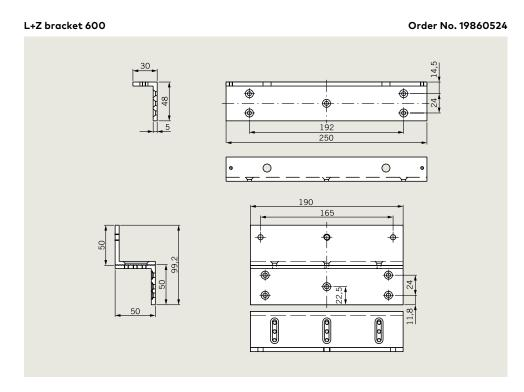
L+Z bracket 400

Order No. 19860523



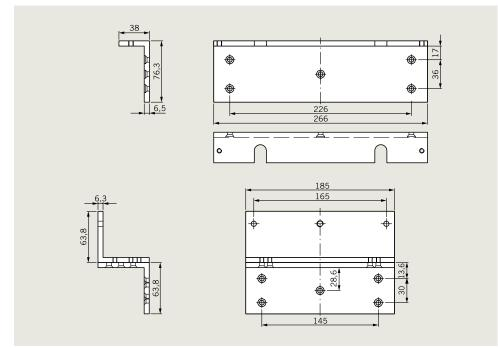


Accessories



L+Z bracket 1200

Order No. 19860527





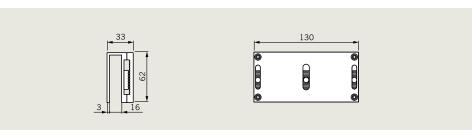
Installation

Order No. 19860528

Order No. 19860529

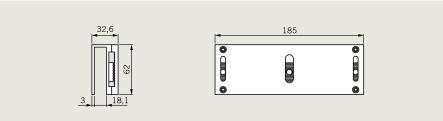
UBG 10/12 for EMC 400

Glass door bracket



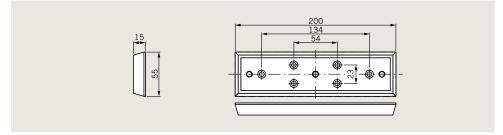
UBG 10/12 for EMC 600

Glass door bracket



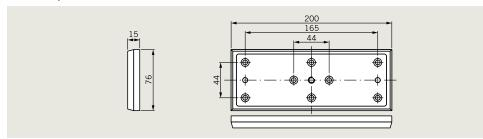
Armature plate holder 600

Order No. 19860526



Armature plate holder 1200

Order No. 19860527



Ofis Adres



Perpa Tic. Merkezi A Blok Kat 5 No :174-176 Okmeydanı – Şişli / İSTANBUL

Telefon: 0850 733 63 22